


The Jain World School, Mawar, Mati.

SUMMER HOLIDAY HOMEWORK ASSIGNMENT CLASS:- 7

Sunshine on my mind, summertime in my soul."



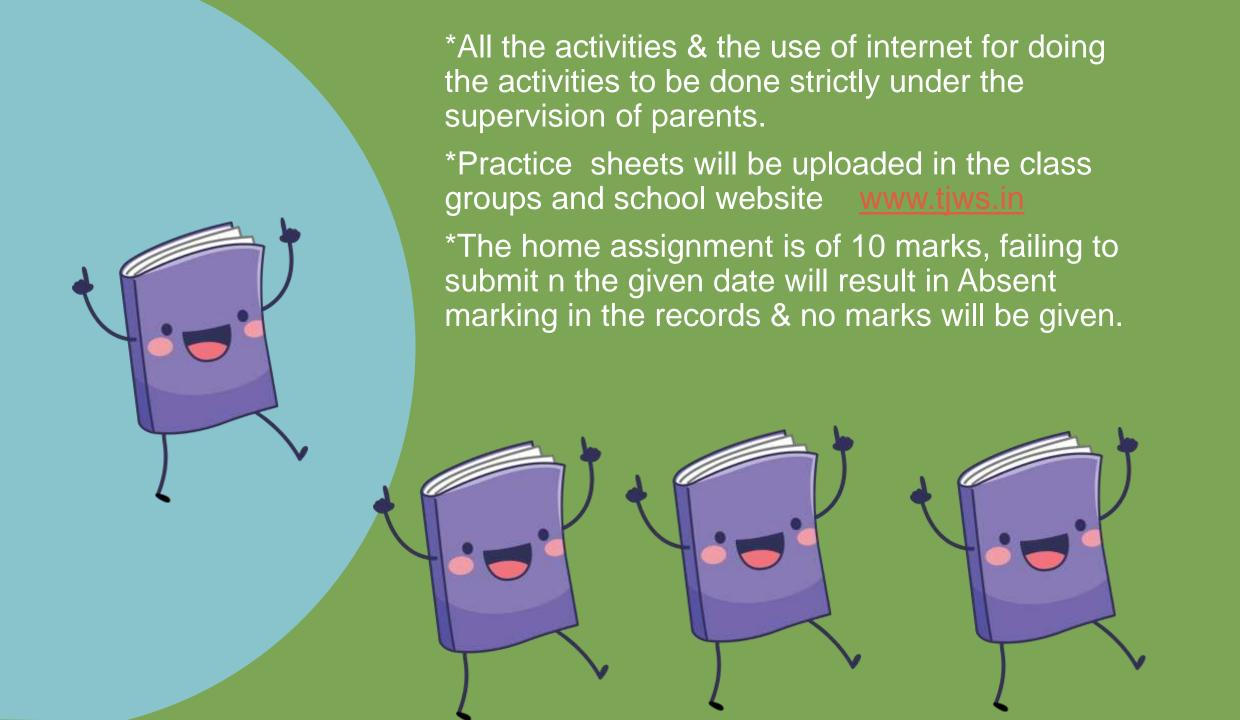
Dear Parents! Greetings!

Summer vacation is probably the best time of the year for the little ones. It's time for loads of fun for them. We have planned out some simple & interesting activities for our students & they are in amalgamation of simple yet thoughtfully planned activities which promote critical skills amongst young learners. It's an art integrated project based on scholastic & co-scholastic activities targeting competency based learning.

Please note:- The term 1 assessment from the holiday homework. Students are to complete the activities & submit to their class teacher/subject teachers by the given dates:-

s.no	Subject	Date
1	English/ Maths	08.07.24
2	Hindi	09.07.24
3	S.St	10.07.24
4	Computer	11.07.24
5	Biology	12.07.24
6	Jeevan Kaushal	13.07.24





Dear Parents,

ADDITION TO THE HOLIDAYS HOMEWORK ACTIVITIES, WE WOULD ALSO SUGGEST THE FOLLOWING ACTIVITIES FOR STUDENTS:- THE STUDENTS TO PRACTICE WRITING ONE PAGE OF ENGLISH & HINDI IN A SEPARATE NOTEBOOK ON AN ALTERNATE BASIS DUING THE HOLIDAYS & THE SAME HAS TO BE BROUGHT TO SCOOL ON REOPENING. THE STUDENTS TO BE GUIDED TO READ SIMPLE STORY BOOKS WITH SHORT SENTENCES & BOLD ILLUSTRATIONS. PARENTS CAN ALSO LOG INTO STORY WEAVER https://storyweaver.org.in/. THE APP HAS SHORT INTERESTING & AGE APPROPRIATE STORIES FOR ALL THE AGE GROUP & IN ALL LANGUAGES. THE STUDENTS TO ALSO FOLLOW A DAILY ROUTINE OF EXERCISES AT HOME TO KEEP THEMSELVES FIT & STRONG

YOUTUBE LINK FOR REFERENCE -: https://youtu.be/fb5-7+lix-1

fgUnh x`gdk;Z

Xkk_i/kh th ds vkanksyuksa dks vius "kCnksa esa fyf[k,A vkanksyuksa ds uke ds lkFk mldh O;k[;k Hkh djuh gSA $\frac{1}{4}$ viuh O;kdj.k dh uksVcqd esa $\frac{1}{2}$ uksV & lkr i`'B rd lqys[k fyf[k,A lqUnj v{kjksa esaA

Maths Homework

Prepare a working model representing square/ square root up to 20.

* Prepare a working model representing cube/ cube root up to 20.

laLd`r x`gdk;Z

lwfä;ksa dks fy[kdj mldk vFkZ vius "kCnksa esa fyf[k,A dksbZ rhu lwfä ;kn Hkh dhft,A viuh laLd`r dh uksVcqd esaA

ENGLISH HOMEWORK

- Learn poem My cats
- Do seven pages English cursive writing.
- Make a thermocol model of adjectives.

Note – Depict nouns and infront of nouns show its adjectives with thermocol and other necessary requirments.

Bonus marks for neatness and creativity.

This work will be done only by the student.

Biology assignment

Roll No. 1 to 8

Make a project model on heterotrophic nutrition in plant using thermocol/ chart paper/ clay and some waste material etc.

Roll No. 9 to 16

Make a project model on human digestive system using thermocol/ wool/ chart paper/ clay etc.

Roll No. 17 to 24

Make a project model on different respiratory organs in different animals using thermocol/ chart paper/ clay/ wool/ some waste material etc.

Roll No. 25 to 32

Make a project model on human respiratory system using themocol/ chart paper/ clay/ beads/ some waste material etc.

Roll No. 33 to 40

Make a project model on human heart (internal structure) by using thermocol/ clay/ chart paper/ wool/ waste material etc.

Roll No. 41 to last

Make a project model on structure of flower and pollination in flowers by using thermocol/ clay/ beads/ chart paper etc.

Social Studies

Prepare a project file on the archeological sources of India.

Art Homework

https://youtu.be/ilbSPnFJ2wc?si=oPvz4mngvpvKgq3i

Craft work teapot and cup

1- one plastic bottle

2- colour paper

3 glue gun

Dance Homework

https://www.facebook.com/reel/1330233357770922?mibe

xtid=xCPwDs&s=chYV2B&fs=e

Do Practice this dance

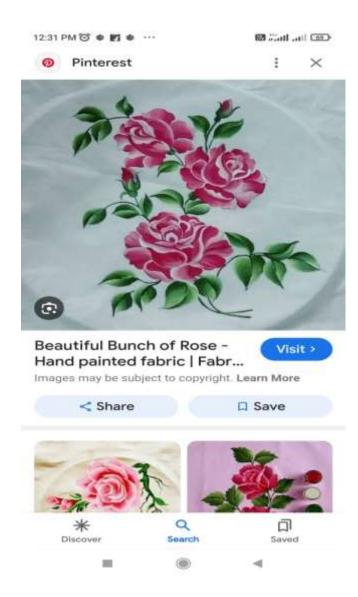
MUSIC ASSIGNMENT

Listen to song inspiring the students to move forward in life listen memorize and sing during the summer vacation.

https://youtu.be/OeNxqdCeV9A?si=Kycr1A39tNMpj_VF When you need strength(English motivational song)

GK ASSIGNMENT

Make a collage of symbols of different political parties full size chart paper along with the names of current president.



Embarking on the journey of hand-painting fabric is an exciting opportunity to explore your creativity and artistic skills. Each stroke of paint and each layer of color you add is a reflection of your unique vision and talent. Remember, the process is just as important as the finished product.

Materials Needed:Fabric: Choose a natural fabric like cotton, silk, or linen, which absorbs paint well.Fabric Paint: Ensure it's specifically for fabric to ensure it adheres well and withstands washing.Brushes: Various sizes for different detailing.Palette: For mixing colors.Water: For rinsing brushes.Pencil/Chalk: For sketching your design.Stencil (Optional): If you want to use a pre-made design.Masking Tape: To secure the fabric.Plastic Sheet/Cardboard: To place under the fabric to prevent paint from seeping through.Iron: For setting the paint.

